



Our 5-Step Method

2017-2018

Where we start

In each GreenLight community, a local executive director convenes a GreenLight Selection Advisory Council – including for-profit and nonprofit leaders, philanthropists, and social policy experts.

The Council acts as an expert partner and sounding board as we implement the five-step GreenLight Method.



1) WE DISCOVER

We assess the local landscape to discover opportunities for transformation: urgent issues that are currently not being addressed effectively and where innovative, results-oriented approaches would make a significant difference in the lives of low-income children and families.



2) WE SCOUT

We search the country for the most effective solutions: the nonprofits that are creating new ways to deliver services and outcomes, connect with their clients and sustain their work.



3) WE SELECT

We look at hundreds of nonprofits each year. Through rigorous due diligence we select the nonprofit that is the best fit for the community – that meets identified needs with innovation and impact that can be successfully replicated.



4) WE INVEST

We invest our funds, time and passion. Our community connections and strategic advice help organizations ramp up and start producing direct, meaningful change in the community. We continue this support so that each organization can thrive over time.



5) WE MEASURE

We measure the growth and effectiveness of our investments and share that information with investors, partners and the local community.

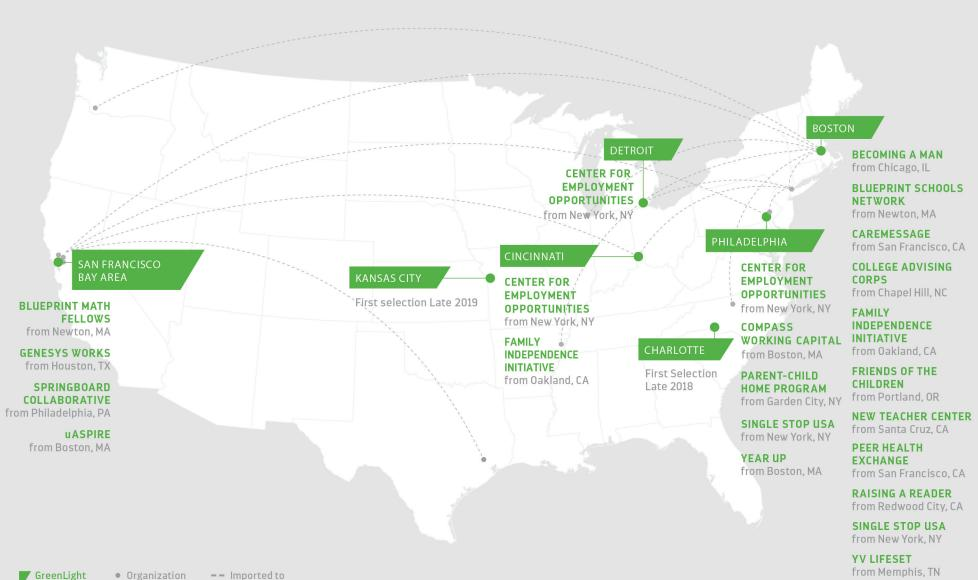
Across the US, you'll find GreenLight

PORTFOLIO REPORT

2017-2018

GreenLight knows that the most effective solutions to local problems may not be found close to home.

So we search the country to find what's cutting edge, what's working and what fits the particular needs of our communities.



Site

 Organization Headquarters - Imported to GreenLight Site

Our Investments















FR1ENDS of the CH1LDREN
Generational Change, One Child at a Time
Boston























Our Growth

Overview

GreenLight's 14-year history has seen strategic, thoughtful growth backed by significant community investment.

With seven different GreenLight sites and nearly two dozen portfolio organizations across the United States, urgent needs are being met with innovative, effective responses.

Sites

After 1 Year (2004)

After 5 Years (2009)

After 10 Years (2014)

Today (2018)











Staff

Staff currently working at portfolio organizations has grown exponentially since our first year of operation.



Investments

GreenLight provides an initial multi-year seed investment, after which the portfolio organization raises additional funds from a variety of sources in its community.

After 1 Year (2004)	After 5 Years (2009)	After 10 Years (2014)	Today (2018)
	om communit eenLight inves	*	\$84.5M
		\$38.8M	
\$240K \$832K	\$5.2M \$3.1M	\$11.9M	\$17.9M

Portfolio Organizations

After 1 Year (2004)	After 5 Years (2009)	After 10 Years (2014)	Today (2018)
			7 7 7 7 7 7 7 7 7 7 7 7 7 7 7 7 7 7 7 7
		13	77
			77
		77	77
		PP	77
		77	77
	4	PP	77
	77	77	77
	77	77	77

Page 6

By-the-Numbers

Organizations in our Portfolio

Becoming a Man Blueprint Schools (2 sites) CareMessage

Center for Employment Opportunities (3 sites)

College Advising Corps

Compass Working Capital Family Independence Initiative

(2 sites)

Friends of the Children

Genesys Works

New Teacher Center

Parent-Child Home Program

Peer Health Exchange

Raising A Reader

Single Stop USA (2 sites)

Springboard Collaborative

uAspire

Year Up

YVLifeSet

218

STAFF CURRENTLY WORKING AT OUR PORTFOLIO ORGANIZATIONS

47 137

ACTIVE BOARD MEMBERS PARTICIPATING
WITH PORTFOLIO ORGANIZATIONS

237

SELECTION ADVISORY COUNCIL MEMBERS ACROSS SITES

\$17,961,322



INVESTED IN GREENLIGHT PORTFOLIO ORGANIZATIONS

\$84,542,471



ADDITIONAL NON-GREENLIGHT FUNDS RAISED BY PORTFOLIO ORGANIZATIONS SO FAR

72,420

CHILDREN AND FAMILIES SERVED THROUGH GREENLIGHT PORTFOLIO ORGANIZATIONS



Page 7 **as of June 30, 2018



SF Bay Area Results

CONTACT

Kate Schwass

www.greenlightfund.org/bay-area kschwass@greenlightfund.org (925) 451-6545 REPORT

2017-2018

PORTFOLIO

Genesys Works

(Launched 2013)

Genesys Works changes the life trajectories of low-income high school students by enabling them to work in meaningful internships at major corporations during their senior year in high school. After an eight week intensive training program, students work with partner companies where they discover that they can indeed succeed as professionals in the corporate world.

- NEED IDENTIFIED: Workforce development programs for aspiring first-generation college students.
- ★ KEY RESULT: 93% of the most recent cohort are enrolled in college, and 79% are participating in the alumni program, while an average of 88% of the first three cohort participants have persisted to at least sophomore year in college.
- STUDENTS SERVED IN 2017-18: 381

uAspire

(Launched 2014)

uAspire works to ensure that all young people have the financial information and resources necessary to find an affordable path to – and through – a post-secondary education.

- NEED IDENTIFIED: Limited technical capacity to advise low-income students on college financial aid.
- ★ KEY RESULT: Close to 1,200 seniors of 2018 graduating class had at least one 1:1 session with a uAspire advisor, and of the 2,844 students served by uAspire in the 2016-17 school year, 71% enrolled in college.
- STUDENTS SERVED IN 2017-18: 3.158

Springboard Collaborative

(Launched 2015)

Springboard Collaborative closes the reading achievement gap by coaching teachers, training family members and incentivizing learning so that scholars have the requisite skills to access life opportunities.

- NEED IDENTIFIED: Summer learning loss for low-income elementary school students.
- ★ KEY RESULT: Students saw an average 3 months of reading growth in summer 2017, while families engaged at a rate of 97%.
- ▼ STUDENTS SERVED IN 2017-18: 1,573

Blueprint Math Fellows

(Launched 2016)

Blueprint Math Fellows partners with schools to offer high-quality tutorial instruction. Using daily student assessments to inform their work, fellows can purposefully target gaps in a student's foundational knowledge and understanding of mathematics.

- NEED IDENTIFIED: Low math proficiency rates for middle school students in Oakland.
- ★ KEY RESULT: Blueprint more than doubled in growth from the previous school year, increasing its reach into 7 middle schools in Oakland served by 22 Math Fellows.
- STUDENTS SERVED IN 2017-18: 539

ORGANIZATIONS IN OUR PORTFOLIO

58 STAFF MEMBERS CURRENTLY WORKING FOR OUR PORTFOLIO ORGANIZATIONS

LOCAL SELECTION ADVISORY COUNCIL MEMBERS



COMMITTED BY GREENLIGHT TO PORTFOLIO ORGANIZATIONS

26 ACTIVE BOARD MEMBERS PARTICIPATING WITH PORTFOLIO ORGANIZATIONS

\$15.1M

ADDITIONAL NON-GREENLIGHT FUNDS RAISED BY PORTFOLIO ORGANIZATIONS SO FAR


5,651

CHILDREN AND FAMILIES SERVED
THROUGH GREENLIGHT FUND
PORTFOLIO ORGANIZATIONS



*as of June 30, 2018

GreenLight Fund

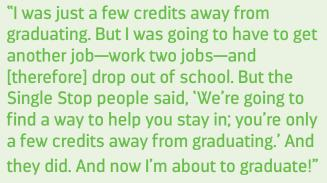






"What I think is so important about uAspire is that they give us both financial support and encouragement. The financial aid process is really confusing. No one in my family went to college, so they didn't know any of the details that uAspire helped me through. If I had applied to colleges on my own, I would not have gotten as much financial aid as I did."

- Advisee, uAspire, San Francisco Bay Area



- Student, Single Stop, Philadelphia



"We sat down [with our GreenLight ED] and they said: 'Where are we, what are the challenges, what are some of the issues, and how can GreenLight help?' And we would leave those sessions with action items that GreenLight would help us with. And as a new ED, that was very valuable. That would be the number one value-add."

-Local ED for Philadelphia Portfolio Organization

Page 15 *as of June 30, 2018

